

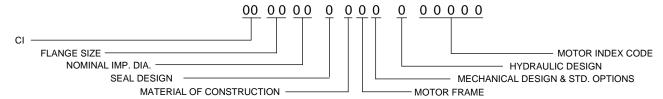
Replacement Parts List

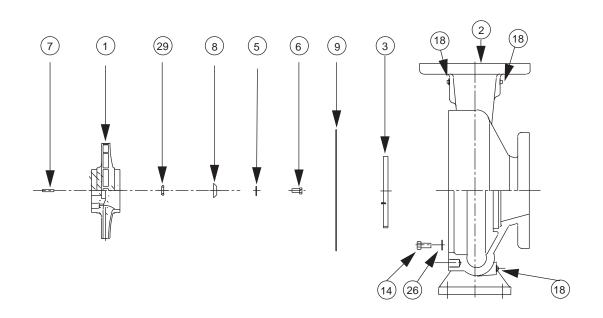
304-377

CI 1511 & 2511

SUPERSEDES: 304-377 March 31, 2002 EFFECTIVE: January 31, 2004

WHEN SELECTING AND ORDERING PARTS, ALWAYS REFER TO SERIAL NUMBER ON NAMEPLATE

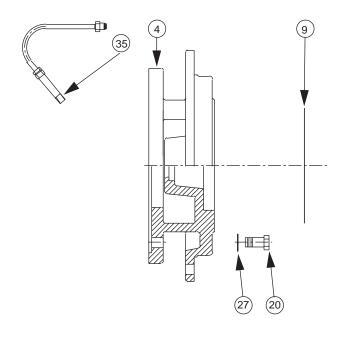




	ITEM NO.	NO, REQ.		1511	1511	2511	2511
			DESCRIPTION	FRAME	FRAME	FRAME	FRAME
			52051	H,J OR K	L,M OR N	H,J OR K	L,M OR N
	1	1	IMPELLER (CI)	953-1097RP	953-1098RP	953-1203RP	953-1205RP
	1	1	IMPELLER (BRZ)	953-1088RP	953-1089RP	953-1204RP	953-1206RP
	2	1	CASING $(125\#)(NOW/R)$	953-2403RP*	953-2403RP*	953-1211RP	953-1211RP
	2	1	CASING $(250\#)(NO W/R)$	953-2404RP*	953-2404RP*	953-1250RP	953-1250RP
	2	1	CASING (125#)(BRZ W/R)	953-2405RP*	953-2405RP*	953-2318RP	953-2318RP
	2	1	CASING (250#)(BRZ W/R)	953-2406RP*	953-2406RP*	953-2319RP	953-2319RP
	3	1(W/R)	WEAR`RINÖ (BRZ)	953-1095RP	953-1095RP	953-1212RP	953-1212RP
	5	1	DOWDY WASHER	951-2578RP	951-2579RP	951-2578RP	951-2579RP
	6	1	IMPELLER BOLT (SST)	3/8NCX1LG	1/2NCX1-1/2LG	3/8NCX1LG	1/2NCX1-1/2LG
	7	1	IMPELLER KEY (SST)	3/16X3/16X1-1/8LG	1/4X1/4X2LG	3/16X3/16X1-1/8LG	1/4X1/4X2LG
	8	1	IMPELLER WASHER	953-828RP	953-829RP	953-828RP	953-829RP
⋖	9	1	GASKET (CASING)	953-1010RP	953-1010RP	953-1010RP	953-1010RP
REV	14	12	CASING BOLT (ST)	1/2NCX1LG	1/2NCX1LG	1/2NCX1LG	1/2NCX1LG
m	18	3	PIPE PLUG (BRS)	1/4 NPT	1/4 NPT	1/4 NPT	1/4 NPT
AW-678	26	12	CASING WASHÈR (ŹN)	1/2	1/2	1/2	1/2
\X	29	1	IMPELLER GASKÈT	953-830RP	953-759RP	953-830RP	953-759RP

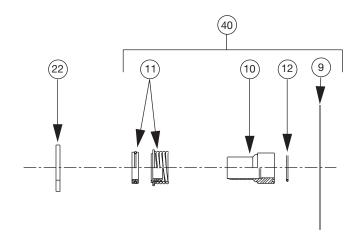
*1511 CASINGS ARE HYDRAULIC DESIGN "B"

CI Series Cover Replacement Parts



		NO, REQ,	DESCRIPTION	MOTOR FRAME					MODEL NO
				H OR J	K	L	M OR N	R	
Ī	4	1	COVER	953-891RP	953-893RP	953-906RP			1511
	4	1	COVER	953-1213RP	953-1214RP	953-1215RP			2511
	4	1	COVER	953-1228RP	953-1229RP	953-1230RP	953-1231RP		3011
	4	1	COVER	953-2355RP	953-2356RP	953-2357RP	953-2358		4011
_ [4	1	COVER		953-895RP	953-908RP	953-911RP		5011
B N	9	1	COVER			953-1192RP	953-1191RP		6011
HEV	20	4	GASKET (CASING)	SEE PAGE 1	SEE PAGE 1	SEE PAGE 1	SEE PAGE 1		
	27	4	MOTOR BOLT	3/8NCX1LC	1/2NCX1-1/4LG	1/2NCX1-1/2LG	5/8NCX1-1/4LG		
AW-685	35	1	MOTOR WASHER	3/8	1/2	1/2	5/8] ALL ABOVE
⋛			TUBE KIT	951 – 1547RP	951-1547RP	951-1547RP	951-1547RP		

CI Series Seal Replacement Parts



1206, 1506, 2506		1206, 1506, 2506	
1207, 1507, 2007, 2507, 3007, 4075, 4007, 5007			
2508	2508	2508	2508
1509, 2009, 2509, 3009, 4009, 5009, 5095, 6009			
1511, 2511, 3011, 4011 5011	1511, 2511, 3011, 4011, 5011, 6011	1511, 2511, 3011, 4011 5011	1511, 2511, 3011, 4011, 5011, 6011
2510	2510	2510	2510
2513, 3013, 4013, 5013	2513, 3013, 4013, 5013 6013	2513, 3013, 4013, 5013	2513, 3013, 4013, 5013 6013
LIDEO	0 501115	LIATA	D. EDILLE

	ITEM NO.	NO. REQ.	DESCRIPTION	MOTOR FRAME		MOTOR FRAME	
				H, J OR K	L,M₁N OR R	H, J OR K	L,M,N OR R
			52351W MG11	MECHANICAL	MECHANICAL DES. A (125#)		MECHANICAL DES. B (250#)
	9	1	GASKET (CASING)	SEE PAGE 1	SEE PAGE 1	SEE PAGE 1	SEE PAGE 1
	10	1	SLEEVE (SS)	953-1118RP	953-1170RP	953-1118RP	953-1170RP
	10	1	SLEEVE (BRZ)	953-1119RP	953-1171RP	953-1119RP	953-1171RP
	11	1	SEAL (TYPE B)	951-3157RP	951-3158RP	951-3766RP	951-5158RP
	11	1	SEAL (TYPE D)	951-3159RP	951-3160RP	951-3781RP	951-5159RP
8/ REV C	11	1	SEAL (TYPE E)	951-3161RP	951-3162RP	951-3782RP	951-5160RP
	12	1	SLEEVE GASKET	953-830RP	951-3042RP	953-830RP	951-3042RP
	22	1	DEFLECTOR	900-044RP	951-3065RP	900-044RP	951-3065RP
	40	1	SEAL KIT (TYPE B) SS	953-1549-1RP	953-1549-4RP	953-1549-7RP	953-1549-10RP
	4()	1	SEAL KIT (TYPE B) BRZ	953-1549-1BRP	953-1549-4BRP	953-1549-7BRP	953-1549-108RP
	4()	1	SEAL KIT (TYPE D) SS	953-1549-2RP	953-1549-5RP	953-1549-8RP	953-1549-11RP
	40	1	SEAL KIT (TYPE D) BRZ	953-1549-2BRP	953-1549-5BRP	953-1549-8BRP	953-1549-11BRP
? [4()	1	SEAL KIT (TYPE E) SS	953-1549-3RP	953-1549-6RP	953-1549-9RP	953-1549-12RP
? [40	1	SEAL KIT (TYPE E) BRZ	953-1549-3BRP	953-1549-6BRP	953-1549-9BRP	953-1549-12BRP

AW-687 REV C



