

## SKS Series Pump | Submittal Data

Submittal No: 301-S364 | Model: SKS6009D | RPM: 1760 | HP: 15HP | Effective: April 24, 2020 | Supersedes: NEW

JOB:		REPRESENTA					
ENGINEER:		CONTRACTO	R:				
PRODUCT DATA				01/00			
ITEM NO		DOE BASIC M	ODEL NO.	SKS6	SKS6009D-A-4P-PD		
MODEL NO	VOLTAGE	PEI <sub>vL</sub>	0.46	HI ENERGY RATING		54	
IMPELLER DIA	WEIGHT						
GPM PUMP/MOTOR		OPERATING SPECIFICATIONS					
HEAD/FT	FREQUENCY	FLANGE	PRESSURE	TEMPERATURE			
RPM HP	PHASE	ANSI Class 125	175 PSIG* (1210 KPA)				
SUPPORT STAND OPTION YES (Ductile Iron ASTM A536-84 Grade 65-45-12)	NO	ANSI Class 250	300 PSIG** (2070 KPA)				

\*\*

## DIMENSIONS

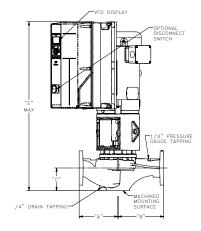
Model No. | 6009D

Flange Size (Suction x Discharge) | 6 x 6 (152 x 152)

	45				
HORSEPOWER	15				
MOTOR FRAME TEFC	254TC				
MOTOR FRAME ODP	254TC				
WEIGHT WITHOUT OPTIONAL STAND LBS (KG)	682.76 (310)				
WEIGHT WITH OPTIONAL STAND LBS (KG)	754.83 (342)				
FLANGE SIZE ASA	6 (152)				
A*	ANSI CLASS 125: 15.5 (394)				
A.,	ANSI CLASS 250: 15.82 (402)				
В*	ANSI CLASS 125: 16 (406)				
В	ANSI CLASS 250: 16.31 (414)				
С	8.45 (215)				
E MAX	53.2 (1351) 27.26 (692)				
F MAX					
G	9.71 (247)				
J MAX	28.57 (726)				
к	4				
L	3/8-16				
М	6 (152)				
N	6.75 (171)				
Р	14.38 (365)				
Q	0.75 (19)				
R	11.88 (302)				

\*A & B Dimensions apply for all pump sizes.

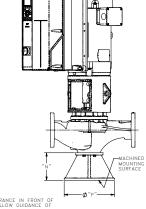
English dimensions are in inches. Metric dimensions are in millimeters. Metric data is presented in ( ). Do not use for construction purposes unless certified.



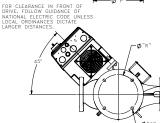
In accordance with ANSI Standard B16.1 Class 125

In accordance with ANSI Standard B16.1 Class 250

(OTY "K")



PUMP WITH OPTIONAL SUPPORT STAND





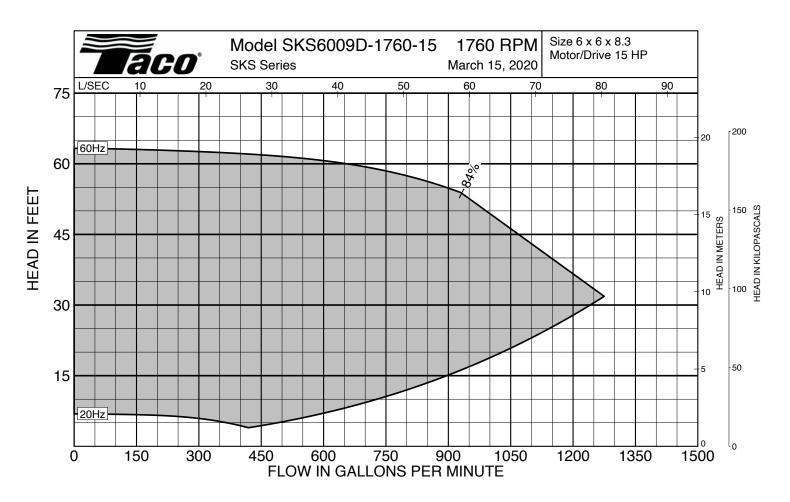
	RIALS OF RUCTIO		CASING	COVER	IMPELLER	WEAR RING	SHAFT	COUPLING	MECHANICAL SEAL	SEAL FLUSH LINE ASSEMBLY	SUPPORT STAND
STANDARD	I BRONZE FITTED	125# FLANGE	Cast Iron ASTM A48/A48M-03 Class 30A	Cast Iron ASTM A48/A48M-03 Class 30A	Bronze ASTM B584 ALLOY C83600 or C84400	N/A	Stainless Steel TYPE 416"T" ASTM A582	Aluminum Alloy 6061-T6	Ceramic/EPT	Copper & Brass C3600	N/A
CONSTRUCTION		250# FLANGE	Ductile Iron ASTM A536-84 Grade: 65-45-12	Cast Iron ASTM A48/A48M-03 Class 30A	Bronze ASTM B584 ALLOY C83600 or C84400	N/A	Stainless Steel TYPE 416"T" ASTM A582	Aluminum Alloy 6061-T6	Ceramic/EPT	Copper & Brass C3600	N/A
OPTIONAL		125# OR 250#	N/A	N/A	Stainless Steel ASTM A351/A 351M-08	Bronze ASTM B584-98A C92200	N/A	N/A	Tungsten Carbide/EPT or Silicon- Carbide/EPT	N/A	Ductile Iron ASTM A536-84 Grade 65-45-12

N/A - Not Available

## DRIVE DATA

PROTOCOLS (Standard)	BACnet, Modbus RTU, N2 Metasys, FLN Apogee, FC Protocol			
PROTOCOLS (Optional)	LonWorks® DeviceNet Profibus			
ENCLOSURE	NEMA Type 12 / IP55 NEMA Type 4X / IP66			
I/O (Standard)	6 Digital Inputs / 2 Digital Outputs 1 Analog Current Output / 2 Analog Inputs 2 Pulse Inputs 2 Form C Relays			
ADDITIONAL CONTROL OPTIONS	None General Purpose I/O Relay Card 24VDC Supply Analog I/O			
DISCONNECT SWITCH	Mechanical Fused			
EMC/RFI CONTROL	Intergated filter designed to meet EN61800-3			
HARMONIC SUPPRESSION	Dual DC-link chokes (Equivalent: 5% AC line reactor) Supporting IEEE 519-1992 requirements			
COOLING	Fan-cooled through back channel			
AMBIENT TEMPERATURE	-10°C to 45°C up to 1000 meters above sea level -14°F to 113°F up to 3300 feet above sea level			

## COMMENTS



Curves based on Clear Water @ 60F with a Specific Gravity of 1.0