

# Submittal Data Information 5000 Series Lead-Free Mixing Valve

Supersedes: March 17, 2023

1" BSP ISO 228-

Size G1

Well fo

Union . Tail Piece

Temperatu Gauge 101-060

Mixing Valve

' BSF

ISO 228-1 Size G1

Gasket

,	b: Engineer:		_ Contractor:	Rep:		
	ITEM NO.	MODEL NO.				

#### Features

≤ .25% lead
ASSE 1017 Listed
Ideal for Domestic Water Distribution Points
Suitable for use in Potable Water
Delivers Stable Mixed Water Temperature
Extended Mix Temperature Range of 85-176°F (29-80°C)
Tamper-Resistance Cap
Sweat, NPT, Pex, Press, CPVC Union Connections
Check Valves Included
Low Headloss
Outlet Temperature Strip
Optional Dial Gauge and Adaptor

### Performance

CV: 2.3 Max, Flow: 20 gpm (76 L/Min) NOTE: Flow should never exceed standards for pipe size.

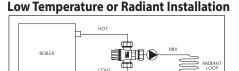
Min. Flow: 1 gpm (3.8 L/Min) Hot Supply Temperature: 120-180°F (49-82°C) Cold Supply Temperature: 39-80°F (5-27°C) Max. Inlet Pressure: 230 psi (15.85 Bar) Max. Variation in Supply Pressure: 20% Min. Temperature Differential Between Hot Supply and Mixed: 10°F (5.6°C) Outlet Temp. Range: 85-175°F (29-80°C) Factory set to: 115-120°F (41-45°C) Accuracy of Outlet Temperature: ± 3°F

Materials

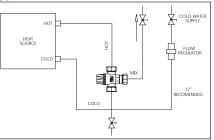
Body: Forged Brass ≤ .25% lead Brass Internal Components: ≤ .25% lead Brass Noryl GFN2 Seals: Viton Spring: Stainless Steel Piston: Polysulfone Fittings: Varies (Brass, CPVC, Copper) Gaskets: EPDM Temperature Gauge: Stainless Steel Gauge Fitting: Brass

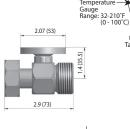
#### Application

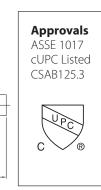
This versatile NSF 61 and ASSE 1017 mixing valve provides the ultimate performance for domestic hot water applications. The 5000 Series ASSE 1017 certification allows for domestic hot water storage at temperatures high enough to increase the effective storage capacity of a water heater, kill harmful bacteria and still be delivered at a safe 120°F or less. The valves unique design and advanced thermostatic element ensures a stable mixed water temperature throughout the extended 85°-176°F range.



## Typical Domestic Water Installation







₽.

# 5000 Series Mixing Valve Dimensions Dimensions for reference only

Taco Model	Description	A Height		B Lower Height		C Width	
Model		In.	mm	ln.	mm	ln.	mm
5000-3	BODY ONLY*	4.0	101.6	1.9	48.3	3.3	83.8
5002-B3	1/2" UNION CPVC	5.8	147.3	3.7	94.0	7.1	180.3
5002-C3	1/2" UNION SWEAT	4.8	121.9	2.7	68.6	4.8	121.9
5002-P3	1/2" UNION PEX	5.0	128.5	2.9	73.7	5.4	137.2
5002-T3	1/2" UNION NPT	5.3	134.6	3.2	81.3	5.8	147.3
5002-H3	1/2" UNION PRESS	4.9	124.5	3.8	96.5	7	177.8
5003-B3	3/4" UNION CPVC	5.8	147.3	3.7	94.0	7.1	180.3
5003-C3	3/4" UNION SWEAT	5.0	127.0	2.9	73.7	5.4	137.2
5003-P3	3/4" UNION PEX	5.1	129.5	2.9	73.7	5.4	137.2
5003-T3	3/4" UNION NPT	5.5	139.7	3.4	86.4	6.3	160.0
5003-H3	3/4" UNION PRESS	7.0	177.8	3.9	99.1	7.3	185.4
5004-C3	1" UNION SWEAT	6.1	154.9	4.0	101.6	5.4	137.2
5004-P3	1" UNION PEX	5.2	132.1	3.1	78.7	5.8	147.3
5004-H3	1" UNION PRESS	7.0	177.8	3.9	99.1	7.3	185.4

b

For models with a gauge add -G to the end of the model number. This will change the total valve height. \*Does not include connections



 Taco, Inc., 1160 Cranston Street, Cranston, RI 02920 | Tel: (401) 942-8000

 Taco (Canada), Ltd., 8450 Lawson Road, Suite #3, Milton, Ontario L9T 0J8 | Tel: (905) 564-9422

 Visit our web site: www.TacoComfort.com | Printed in USA | ©2023 Taco, Inc.

